For New Technology Network



NTN corporation

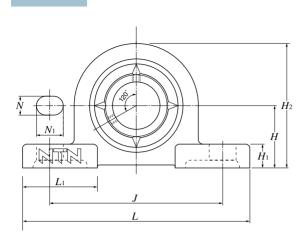
Bearing Units Stainless Series

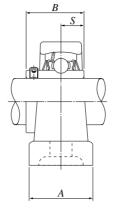
CAT. No. 3903-IV/E



Pillow type bearing unit; F-UCPM2 series

Cylindrical bore, set screw type with solid grease







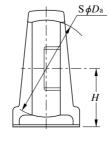
Shaft dia.	Unit number		ı	1	No	omina m			ns				Bolt size	Bearing number	Housing number	Mass of unit
mm inch		Н	L	J	A	N	N_1	H_1	H_2	L_1	В	S			number	(Ref.) kg lb
20 3⁄4	F-UCPM204/LP03 F-UCPM204-012/LP03	33.3 1 ½	120 4 ²³ ⁄ ₃₂	95 3 ¾	30 1 ³ ⁄ ₁₆	12 15/32	14 % 16	11 7/16	64 2 ¹⁷ / ₃₂	42 1 ²¹ ⁄ ₃₂	31 1.2205	12.7 0.500	M10	F-UC204D1/LP03 F-UC204-012D1/LP03	PM204 PM204	0.6 1.3
25	F-UCPM205/LP03	36.5	130	105	30	12	14	12	70	42	34.1	14.3	M10	F-UC205D1/LP03	PM205	0.7
13/16 7/8 15/16	F-UCPM205-013/LP03 F-UCPM205-014/LP03 F-UCPM205-015/LP03 F-UCPM205-100/LP03	1 ½	5 1/8	4 1/8	1 3/16	15/32	9/16	15/32	2 3/4	1 21/32	1.3425	0.563	3/8	F-UC205-013D1/LP03 F-UC205-014D1/LP03 F-UC205-015D1/LP03 F-UC205-100D1/LP03	PM205	1.5
30 1½	F-UCPM206/LP03	42.9	155	121	36	17	20	13	82	54	38.1	15.9	M14	F-UC206D1/LP03 F-UC206-101D1/LP03	PM206	1.0
1/16 1 1/8 13/16 1 1/4	F-UCPM206-101/LP03 F-UCPM206-102/LP03 F-UCPM206-103/LP03 F-UCPM206-104/LP03	03 1 1 1/16	6 3/32	4 3/4	1 13/32	21/32	25/32	1/2	3 1/32	2 1/8	1.5000	0.626	F-UC206-102D1/LP03 F-UC206-103D1/LP03 F-UC206-104D1/LP03		PM206	2.2
35 1 ½	F-UCPM207/LP03 F-UCPM207-104/LP03	47.6	161	127	38	17	20	14	92	54	42.9	17.5	M14	F-UC207D1/LP03 F-UC207-104D1/LP03	PM207	1.3
1 ⁵ / ₁₆ 1 ³ / ₈ 1 ⁷ / ₁₆	F-UCPM207-104/LP03 F-UCPM207-105/LP03 F-UCPM207-106/LP03 F-UCPM207-107/LP03	1 %	6 11/32	5	1 ½	21/32	25/32	⁹ / ₁₆	3 %	2 1/8	1.6890	0.689	1/2	F-UC207-104D1/LP03 F-UC207-105D1/LP03 F-UC207-107D1/LP03	PM207	2.9
40	F-UCPM208/LP03	49.2	171	137	40	17	20	14	98	52	49.2	19	M14	F-UC208D1/LP03	PM208	1.8
1 ½ 1%	F-UCPM208-108/LP03 F-UCPM208-109/LP03	1 15/16	6 ²³ / ₃₂	5 ¹³ / ₃₂	1 1/16	21/32	²⁵ / ₃₂	⁹ / ₁₆	3 27/32	2 1/16	1.9370	0.748	1/2	F-UC208-108D1/LP03 F-UC208-109D1/LP03	PM208	4.0
45	F-UCPM209/LP03	54	180	146	40	17	20	14	105	60	49.2	19	M14	F-UC209D1/LP03	PM209	2.1
1 ⁵ / ₈ 1 ¹¹ / ₁₆ 1 ³ / ₄	F-UCPM209-110/LP03 F-UCPM209-111/LP03 F-UCPM209-112/LP03	2 1/8	7 3/32	5 3/4	1 1/16	21/32	25/32	⁹ / ₁₆	4 1/8	2 3/8	1.9370	0.748	1/2	F-UC209-110D1/LP03 F-UC209-111D1/LP03 F-UC209-112D1/LP03	PM209	4.6
50	F-UCPM210/LP03	57.2	195	159	45	19	22	16	114	65	51.6	19	M16	F-UC210D1/LP03	PM210	2.5
1 ¹³ / ₁₆ 1 ⁷ / ₈ 1 ¹⁵ / ₁₆ 2	F-UCPM210-113/LP03 F-UCPM210-114/LP03 F-UCPM210-115/LP03 F-UCPM210-200/LP03	21/4	7 11/16	61/4	1 ²⁵ ⁄ ₃₂	3/4	7/8	5/8	4½	2 1/16	2.0315	0.748	5/8	F-UC210-113D1/LP03 F-UC210-114D1/LP03 F-UC210-115D1/LP03 F-UC210-200D1/LP03	FM210	5.5

Housing tolerances (JIS B 1559)

1. Tolerances for spherical bore of housing.

Unit: μ m/0.0001 inch

	,	Fine. μ m/0.000 mich				
	Tolerance	e class J7				
Housing number (PM, FM)	$D_{ m a}$ Deviation $\Delta D_{ m am}$					
(•, ·,	High	Low				
004	+14	-11				
204	+ 6	- 4				
005 000	+18	-12				
205~208	+ 7	– 5				
000 010	+22	-13				
209 , 210	+ 9	– 5				



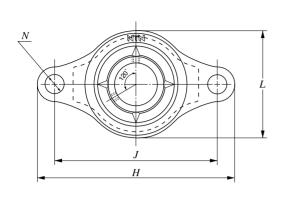
2. Center height tolerances for pillow type bearing unit. Unit: mm/inch

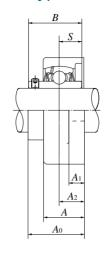
	OTHE THIT HIGH
Housing part number	H deviation $\Delta H_{\rm S}$
PM204~PM210	±0.15 ±0.006

 $\Delta D_{\rm am}$; Mean spherical bore diameter deviations.

Rhombus flange type bearing unit; F-UCFM2 series

Cylindrical bore, set screw type with solid grease



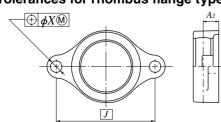




Shaft dia. mm inch	Unit number	Н	\int	A_2	Non	ninal d mm A	imens inch	sions	A_0	В	S	Bolt size	Bearing number	Housing number	Mass of unit (Ref.) kg lb
20 3⁄4	F-UCFM204/LP03 F-UCFM204-012/LP03	112 4 ¹³ / ₃₂	90 3 ³⁵ ⁄ ₆₄	15 19/32	10 13/ 32	25.5 1	12 15/ 32	60 2 3/8	33.3 1 ½	31 1.2205	12.7 0.500	M10	F-UC204D1/LP03 F-UC204-012D1/LP03	FM204 FM204	0.5 1.1
25 13/16 7/8 15/16 1	F-UCFM205/LP03 F-UCFM205-013/LP03 F-UCFM205-014/LP03 F-UCFM205-015/LP03 F-UCFM205-100/LP03	127 5	99 3 ⁵⁷ ⁄ ₆₄	16 5⁄8	10 13/32	26.5 1 ½ ₃₂	16 5⁄8	68 2 ¹¹ / ₁₆	35.8 1 ¹³ ⁄ ₃₂	34.1 1.3425	14.3 0.563	M14	F-UC205D1/LP03 F-UC205-013D1/LP03 F-UC205-014D1/LP03 F-UC205-015D1/LP03 F-UC205-100D1/LP03	FM205 FM205	0.6 1.3
30 1 ¹ / ₁₆ 1 ¹ / ₈ 1 ³ / ₁₆ 1 ¹ / ₄	F-UCFM206/LP03 F-UCFM206-101/LP03 F-UCFM206-102/LP03 F-UCFM206-103/LP03 F-UCFM206-104/LP03	145 5 ²³ / ₃₂	117 4 ³⁹ ⁄ ₆₄	18 45/64	10	30 1 ³ / ₁₆	16 5/8	80 3 ⁵ ⁄ ₃₂	40.2 1 ³⁷ ⁄ ₆₄	38.1 1.5000	15.9 0.626	M14	F-UC206D1/LP03 F-UC206-101D1/LP03 F-UC206-102D1/LP03 F-UC206-103D1/LP03 F-UC206-104D1/LP03	FM206 FM206	2.0
35 1 ½ 15/16 1 3/8 17/16	F-UCFM207/LP03 F-UCFM207-104/LP03 F-UCFM207-105/LP03 F-UCFM207-106/LP03 F-UCFM207-107/LP03	158 6 ½32	130 5 ½	19	12 15/32	32 1 ½	16 5⁄8	90 3 ¹⁷ / ₃₂	44.4 1 3⁄ ₄	42.9 1.6890	17.5 0.689	M14	F-UC207D1/LP03 F-UC207-104D1/LP03 F-UC207-105D1/LP03 F-UC207-106D1/LP03 F-UC207-107D1/LP03	FM207 FM207	1.2 2.6
40 1 ½ 1% 1%	F-UCFM208/LP03 F-UCFM208-108/LP03 F-UCFM208-109/LP03	172 6 ²³ / ₃₂	144 5 ⁴³ ⁄ ₆₄	21 53/64	12 15⁄ ₃₂	35 1	16 5⁄8	100 3 ¹⁵ / ₁₆	51.2 2 ½	49.2 1.9370	19 0.748	M14	F-UC208D1/LP03 F-UC208-108D1/LP03 F-UC208-109D1/LP03	FM208 FM208	1.6 3.5
45 1 ⁵ / ₈ 1 ¹¹ / ₁₆ 1 ³ / ₄	F-UCFM209/LP03 F-UCFM209-110/LP03 F-UCFM209-111/LP03 F-UCFM209-112/LP03	180 7 ³ ⁄ ₃₂	148 5 ⁵³ / ₆₄	22 55/64	13 ½	36 1 ¹³ / ₃₂	19	108	52.2 2 ½	49.2 1.9370	19 0.748	M16	F-UC209D1/LP03 F-UC209-110D1/LP03 F-UC209-111D1/LP03 F-UC209-112D1/LP03	FM209 FM209	1.9 4.2
50 1 ¹³ / ₁₆ 1 ⁷ / ₈ 1 ¹⁵ / ₁₆ 2	F-UCFM210/LP03 F-UCFM210-113/LP03 F-UCFM210-114/LP03 F-UCFM210-115/LP03 F-UCFM210-200/LP03	189 7 ½	157 6 ³ / ₁₆	22 55/64	13	37 1 ¹⁵ ⁄ ₃₂	19	115 4 ¹⁷ / ₃₂	54.6 2 ⁵ / ₃₂	51.6 2.0315	19 0.748	M16	F-UC210D1/LP03 F-UC210-113D1/LP03 F-UC210-114D1/LP03 F-UC210-115D1/LP03 F-UC210-200D1/LP03	FM210 FM210	2.2 4.9

Housing tolerances (JIS B 1559)

3. Tolerances for rhombus flange type housing.



Unit: mm/inch

Housing number	A ₂ deviation	Tolerances for mounting bolt holes			
	±0.5	0.7			
FM204~FM210	±0.020	0.028			

 A_2 is distance between the center line of spherical bore diameter of the housing. J is the bolt hole's center line dimension.

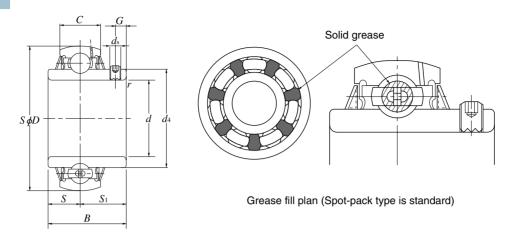
■ Recommended tightening torque for set screw

Tighten the two set screws uniformly using the torque listed in this table. Over tightening the set screw may cause the inner ring to crack.

		Onit: N-m/lbi-inch			
Bearing number (F-UC)	Designnation of set screws (W shape screw head)	Tightening torques (Max)			
204, 205	M5×0.8	3.9			
204, 205	No. 10-32UNF	34			
206	M6×0.75	4.9			
206	1/4-28UNF	43			
207	M6×0.75	5.8			
207	1/4-28UNF	52			
208~210	M8×1	7.8			
200,~210	5/16-24UNF	69			

Stainless insert bearing

Cylindrical bore, set screw type with solid grease



Shaft dia.	Bearing number					Nomi		mension	ons			Basic loa	lbf	Mass (Ref.)
mm inch	_	d	D	В	С	₹s min	S	S 1	G	ds	d ₄	dynamic <i>C</i> r	static Cor	kg lb
20 3⁄4	F-UC204D1/LP03 F-UC204-012D1/LP03	20 0.7500	47 1.8504	31 1.2205	17 0.6693	1 0.039	12.7 0.500	18.3 0.720	4.5 0.177	M5×0.8 No.10-32UNF	29.6 1.1654	9 900 2 220	6 650 1 500	0.17 0.39
25 13/16 7/8 15/16 1	F-UC205D1/LP03 F-UC205-013D1/LP03 F-UC205-014D1/LP03 F-UC205-015D1/LP03 F-UC205-100D1/LP03	25 0.8125 0.8750 0.9375 1.0000	52 2.0472	34.1 1.3425	17 0.6693	0.039	14.3 0.563	19.8 0.780	5 0.197	M5×0.8 No.10-32UNF	33.9 1.3346	10 800 2 430	7 850 1 770	0.20 0.53 0.51 0.46 0.44
30 1½6 1½8 1¾8 1¾6 1½	F-UC206D1/LP03 F-UC206-101D1/LP03 F-UC206-102D1/LP03 F-UC206-103D1/LP03 F-UC206-104D1/LP03	30 1.0625 1.1250 1.1875 1.2500	62 2.4409	38.1 1.5000	19 0.7480	0.039	15.9 0.626	22.2 0.874	5 0.197	M6×0.75	40.8 1.6063	15 000 3 350	11 300 2 540	0.33 0.82 0.77 0.73 0.66
35 1 ½ 15/16 1 ¾ 1 ½ 1 ½ 1 ½	F-UC207D1/LP03 F-UC207-104D1/LP03 F-UC207-105D1/LP03 F-UC207-106D1/LP03 F-UC207-107D1/LP03	35 1.2500 1.3125 1.3750 1.4375	72 2.8346	42.9 1.6890	20 0.7874	1.5 0.059	17.5 0.689	25.4 1.000	6 0.236	M6×0.75	46.8 1.8425	19 700 4 450	15 300 3 450	0.49 1.21 1.15 1.08 1.01
40 1 ½ 1% 1%	F-UC208D1/LP03 F-UC208-108D1/LP03 F-UC208-109D1/LP03	40 1.5000 1.5625	80 3.1496	49.2 1.9370	21 0.8268	1.5 0.059	19 0.748	30.2 1.189	8 0.315	M8×1 5/16-24UNF	53 2.0866	22 400 5 050	17 800 4 000	0.65 1.52 1.46
45 1 ⁵ / ₈ 1 ¹¹ / ₁₆ 1 ³ / ₄	F-UC209D1/LP03 F-UC209-110D1/LP03 F-UC209-111D1/LP03 F-UC209-112D1/LP03	45 1.6250 1.6875 1.7500	85 3.3465	49.2 1.9370	22 0.8661	1.5 0.059	19 0.748	30.2 1.189	8 0.315	M8×1 5/16-24UNF	57.5 2.2638	25 200 5 650	20 400 4 600	0.70 1.76 1.68 1.57
50 1 ¹³ / ₁₆ 1 ⁷ / ₈ 1 ¹⁵ / ₁₆ 2	F-UC210D1/LP03 F-UC210-113D1/LP03 F-UC210-114D1/LP03 F-UC210-115D1/LP03 F-UC210-200D1/LP03	50 1.8125 1.8750 1.9375 2.0000	90 3.5433	51.6 2.0315	24 0.9449	1.5 0.059	19 0.748	32.6 1.283	9 0.354	M8×1 5/16-24UNF	62.4 2.4567	27 000 6 050	23 200 5 200	0.80 2.03 1.92 1.81 1.69

Note) Insert bearings can be supplied with USDA qualified food grade grease. The resulting grease suffix is "L458". Ex. F-UC204 D1/L458.

Grease name	Allowable temp. range.	Applications	Note		
High temp. Food grade grease.	-20~+110°C ●	Food processing and general machines.	H-1 standard grease qualified by USDA.		

¹ Heat-resistant bearing can be used up to 200°C

Unit ball bearing tolerances (JIS B 1558)

1. Inner ring tolerances.

Unit: μ m/0.0001 inch

Non	ninal bo	re diam	eter	Bor	e diam	eter	Wi	dth	Radial
ov	rer	Δ <i>d</i> Devia		$\Delta V_{ m dp}$ Variations	Δ. Deviatio	runout (ref.)			
mm	inch	in mm	inch	high	low	max.	high	low	max.
18	0.7087	31.750	1.2500	+18	0	12	0	-120	18
10	0.7067			+ 7	0	5	0	- 47	7
21 750	1.2500	50,000	0.0000	+21	0	14	0	-120	20
31.750	1.2500	50.800	2.0000	+ 8	0	6	0	— 47	8

 Δd_{mp} ; Mean bore diameter deviation. ΔV_{dp} ; Bore diameter variation.

 ΔB_s ; Inner ring width deviation.

2. Outer ring tolerances. Unit: μ m/0.0001 inch

				# 11.11 Parties 11.101				
Nomi	nal outs	side dia	Δ <i>l</i> Devia	Radial runout				
٥٧	er er	in	cl.		(ref.)			
mm	inch	mm inch		high	low	max.		
30	1.1811	50	1.9685	0	-11	20		
30	1.1011	50	1.9005	0	— 4	8		
50	1.9685	80	3.1496	0	-13	25		
50	1.9085	80	3.1496	0	- 5	10		
90	3.1496	120	4.7244	0	-15	35		
80	3.1490	120	4.7244	0	– 6	14		

 ΔD_m ; Mean outside diameter deviation. The low deviation of outside diameter ΔD_m dose not apply within the distance of 1/4 the width of the outer ring from the side.

This new series from NTN provides corrosion resistance and longer lubrication life in a clean unit with low torque characteristics.

1. Features

Guards against corrosion

NTN bearing units in the stainless series feature ball bearings inserted into housings made of stainless that provide superior resistance to corrosion as compared to standard series cast iron units. This series is especially useful in a wide variety of applications because of the rust free properties of the housing.

Longer Iubrication life

The solid grease lubricating the bearing has been heat-hardened and is a mixture of lubricant and ultra high moleculer weight polyethylene. The solid grease reduces leakage, prolonging lubricant life especially when used under conditions of vibration or centrifugal force. Also, this grease will not homogenize when water penetrates into the bearing raceway.

Maintains a clean operating environment

The solid grease lubricant in the ball bearing, solely developed by NTN, reduces leakage from the bearing, significantly reducing environmental pollution.

Low torque characteristics

The standard solid grease type for these ball bearing units is spot-pack which places the lubricant on the bearing retainer. Torque consumption capabilities of spot-pack bearings is low due to reduced whip resistance in comparison to standard grease lubricated ball bearings.

Interchangeability

The basic dimensions are the same as current NTN units and are also compatible with units from other manufacturers ISO standard.

2. Materials

	Parts	Materials					
	Raceways	Martensite stainless steel (equivalent to SUS440C)					
	Rolling element	Martensite stainless steel (SUS440C)					
Bearing	Slinger, Retainer	Austenite stainless steel (SUS304)					
	Rubber seal	Nitryl rubber					
	Set screw (W shape screw head)	Martensite stainless steel (SUS410)					
	Bearing housing	Austenite stainless steel casting (SCS13)					

3. Recommended operating temperature and allowable speed

Bearings with solid grease are recommended to operate under -20 to $+80^{\circ}$ C. However, operating temperature should be below $+60^{\circ}$ C when the bearing is operated under continuous use.

dn value: 12×10^4 max

 $(dn=bore\ diameter\ in\ mm\times speed\ in\ rpm)$

Remarks: This recommended operating temperature range and allowable speed is applied to all bearings with solid grease. Contact **NTN** when your application exceeds these recommendations.

4. Anti-Corrosion

NTN recommends ratings of ◎ to	nce. exc	©						
Condition	Atmosphere Water			ater	Acid			
Materials	Dry	Wet	Natural water	Sodium water	Nitric acid	Sulfuric acid	Hydrochloric acid	
Martensite stainless steel JIS.SUS440C, JIS.SUS410	0	\triangle	\triangle	A	•	×	×	
Austenite stainless steel JIS.SUS304, JIS.SCS13	0	0	0	0	0	0	Δ	
High carbon steel JIS.SUJ2	Δ	A	A	×	×	×	×	
Carbon steel, Cast iron	A	×	X	×	×	×	X	

Remarks: This data is obtained by observation of the surface conditions of materials. Note that these anti-corrosion capabilities are altered by anti-corrosion surface treatment.

Not recommended for use in liquid

5. Applications

Bearings with solid grease are suitable in applications requiring a clean operating environment such as: food processing and packaging machinery, chemical processing machines, etc.

6. Option